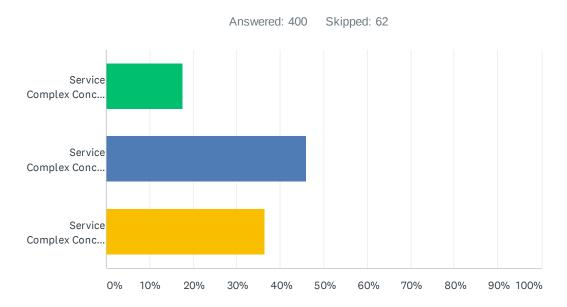
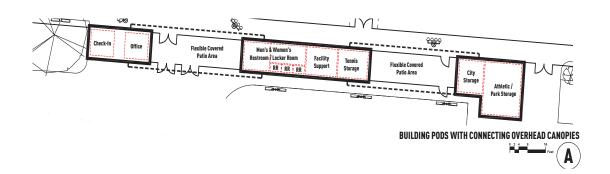
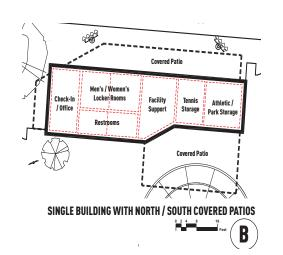
Q1 Which park service complex concept do you prefer of the three shown below?

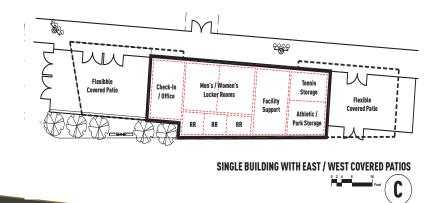


ANSWER CHOICES	RESPONSES	
Service Complex Concept A	17.50%	70
Service Complex Concept B	46.00%	184
Service Complex Concept C	36.50%	146
TOTAL		400









Which Park Service Complex Concept Do You Prefer?

1. CONCEPT A - Building Pods with

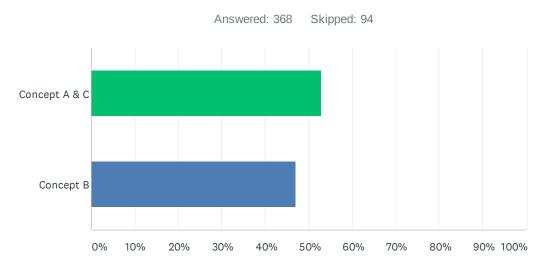
Connecting Overhead

Canopies

2. CONCEPT B - Single Building with North / South Covered Patios

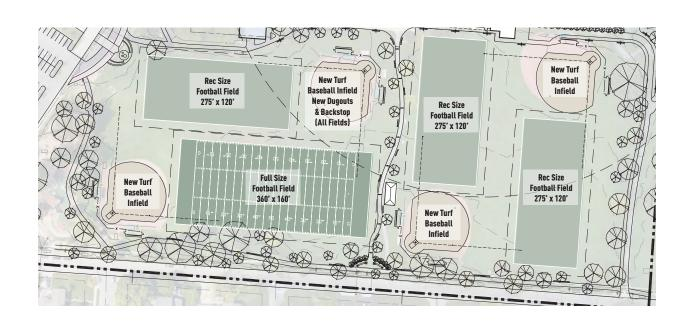
3. CONCEPT C - Single Building with East / West Covered Patios

Q2 Which Athletic Field Concept do you prefer from the two options shown below? Please note that the lines shown on the football field in the Athletic Fields Concepts are for illustration purposes only and will not be a permanent feature of the finished design.



ANSWER CHOICES	RESPONSES	
Concept A & C	52.99%	195
Concept B	47.01%	173
Total Respondents: 368		





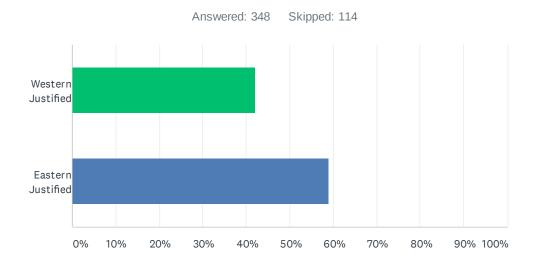


Which Athletic Field Concept Do You Prefer?

1. CONCEPT A & C

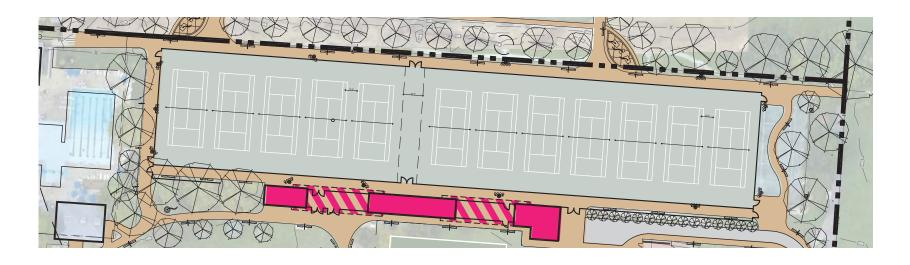
2. CONCEPT B

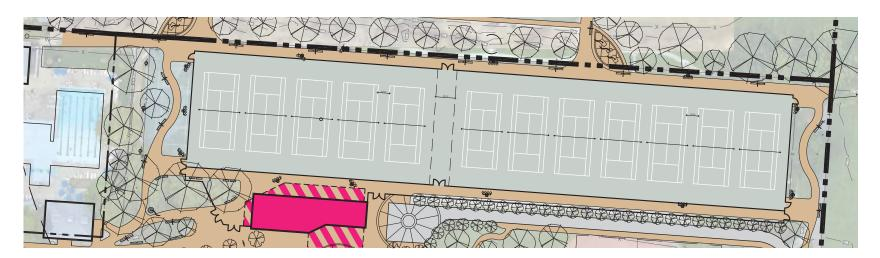
Q3 Which tennis court layout concept do you prefer of the two options shown below?



ANSWER CHOICES	RESPONSES	
Western Justified	41.95%	146
Eastern Justified	58.91%	205
Total Respondents: 348		





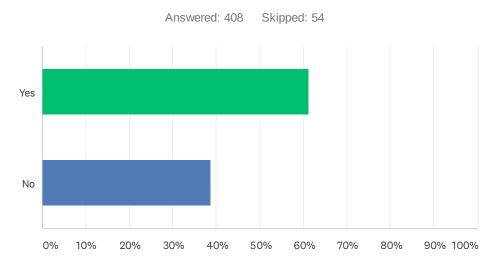


Which Tennis Court Layout Concept Do You Prefer?

1. WESTERN JUSTIFIED

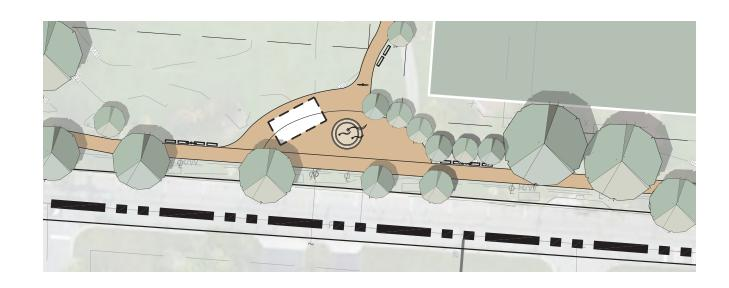
2. EASTERN JUSTIFIED

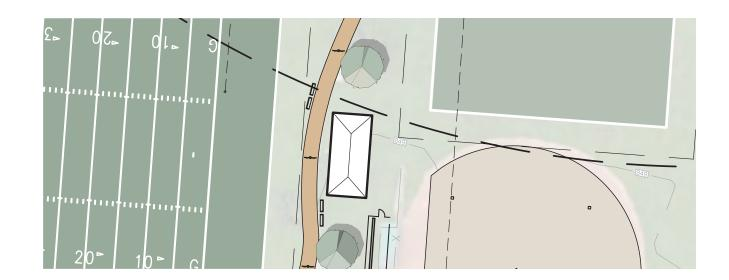
Q4 Do you prefer the enlarged South Plaza shown below?Please note that the lines shown on the football field are for illustration purposes only and will not be a permanent feature of the finished design.



ANSWER CHOICES	RESPONSES	
Yes	61.27%	250
No	38.73%	158
Total Respondents: 408		







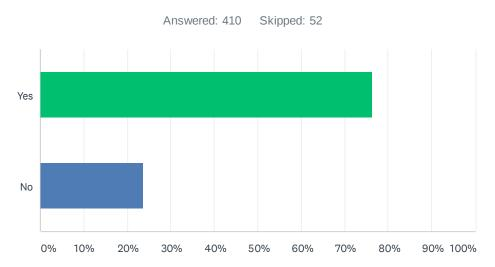
Do You Prefer the Enlarged South Plaza?

- YES
- NO

Do You Prefer the Open Air Athletic Shelter?

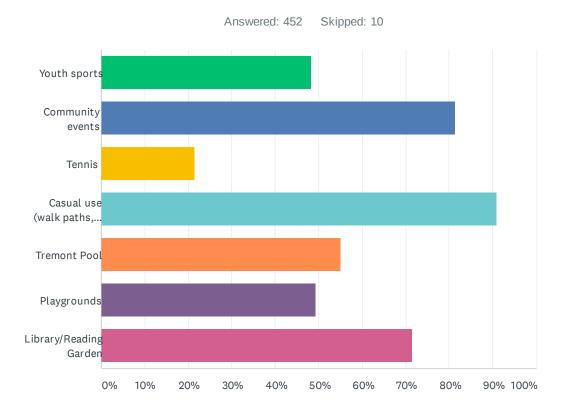
- YES
- NO

Q5 Do you prefer the Open Air Athletic Shelter shown below?Please note that the lines shown on the football field are for illustration purposes only and will not be a permanent feature of the finished design.



ANSWER CHOICES	RESPONSES	
Yes	76.34%	313
No	23.66%	97
Total Respondents: 410		

Q6 Please check all of the ways in which you or your family members use Northam Park:



ANSWER CHOICES	RESPONSES	
Youth sports	48.23%	218
Community events	81.42%	368
Tennis	21.46%	97
Casual use (walk paths, play in park)	90.93%	411
Tremont Pool	55.09%	249
Playgrounds	49.34%	223
Library/Reading Garden	71.46%	323
Total Respondents: 452		

Q7 If you would like to receive updates on the Northam Park Study, please provide the following:

Answered: 131 Skipped: 331

ANSWER CHOICES	RESPONSES	
Name	98.47%	129
Company	0.00%	0
Address	97.71%	128
Address 2	0.00%	0
City/Town	0.00%	0
State/Province	0.00%	0
ZIP/Postal Code	0.00%	0
Country	0.00%	0
Email Address	99.24%	130
Phone Number	92.37%	121

Q8 Do you have any comments or suggestions that you wish to share?

Answered: 166 Skipped: 296